# GLOBAL LISTED INFRASTRUCTURE REVIEW AND OUTLOOK

## January 2019

Andrew Greenup, Deputy Head of Global Listed Infrastructure | George Thornely, Investment Manager

Global listed infrastructure outperformed global equities but lagged global bonds in 2018

The asset class delivered strong earnings and dividend growth despite weakness in Europe, several tragic accidents and policy uncertainty stemming from unconventional politics

Global listed infrastructure is well positioned to navigate a likely slower growth world in 2019. Its essential service nature enables infrastructure to improve price without destroying demand

## Over the next two years we forecast the asset class to deliver EBITDA, EPS & DPS growth of 6%, 7% and 8% pa respectively.

After many years of strong investment returns, 2018 was unfavourable for investors. The global listed infrastructure asset class<sup>1</sup> declined 4.0% in US dollar terms in 2018, outperforming the 8.7% fall by global equities<sup>2</sup> but lagging the 1.2% decline from global bonds<sup>3</sup>.

The following article looks at the global listed infrastructure asset class, reviewing 2018, providing an outlook for 2019, and concluding with key portfolio themes for the global listed infrastructure asset class.

## Year in review

Global listed infrastructure benefited from strong underlying earnings and cashflows as well as new growth opportunities in 2018. This was driven by a large pipeline of capital expenditure opportunities across the asset class, strong public policy support for increased infrastructure investment globally, inflation plus pricing, robust volumes (aided by a strong US economy) and higher operating margins all being magnified for equity holders by sensible financial leverage.

Listed infrastructure stocks in the US enjoyed strong upwards earnings revisions during the year. Asia Pacific listed infrastructure earnings forecasts remained broadly unchanged, and Europe and Latin America suffered earnings downgrades. At a sector level, positive earnings momentum was seen in freight railways, mobile towers and energy pipelines, while the opposite was seen in airports, ports and toll roads.

The asset class faced significant challenges in 2018. The Genoa bridge collapse (Atlantia), wildfires in California (PG&E Corp and Edison International) and natural gas pipeline explosions (Atmos Energy and NiSource) saw infrastructure failures lead to a tragic loss of life. In addition, unconventional politics created public policy uncertainly for infrastructure in the United Kingdom (UK), Italy, Spain, Canada, Australia and Mexico. Thirdly, debt-funded acquisitions carried out in 2017 caused some level of balance sheet stress in 2018. This led to asset sales and equity raisings, mainly in North American utilities and energy infrastructure.

The global listed infrastructure asset class continued to expand in 2018 via the US\$7 billion Initial Public Offering of mobile tower company China Tower, the privatisation of Sydney's mega toll road WestConnex to Transurban, the restructuring of Master Limited Partnerships (MLPs) into more sustainable business models, the awarding of airport and toll road concessions in Latin America, the massive US\$40 billion buildout of US Liquefied Natural Gas (LNG) export infrastructure, and Public Private Partnership (PPP) projects in the US (notably Denver Airport and the I-66 tollroad in Virginia).

<sup>&</sup>lt;sup>1</sup> FTSE Global Core Infrastructure 50/50 Index, Net TR, USD

<sup>&</sup>lt;sup>2</sup> MSCI World Index, Net TR, USD

<sup>&</sup>lt;sup>3</sup> Barclays Global Aggregate Bond Index, TR, USD

#### WestConnex route



Source: Transurban, ACCC July 2018.

## Current state of play\*

The global listed infrastructure asset class is forecast to grow EBITDA and EPS by 6% p.a. and 7% p.a. respectively over the next two years. Furthermore, we expect dividends to again grow faster than earnings, with sector DPS growth forecast at 8% p.a. over the next two years. However we note that dividend payout ratios are now forecast to reach 70%, up from 65% only 3 years ago.

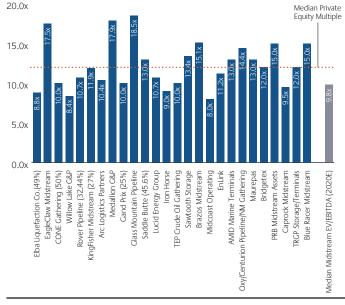
In our view, global listed infrastructure Balance Sheets are undergeared in Asia and Europe, but 'fairly' geared in North America. We note that 2018 saw some equity issuance in North America post restructuring in the energy infrastructure space; and from utilities seeking to lower their leverage after tax reform and some instances of aggressive, debt-funded M&A activity.

Global listed infrastructure valuations remain well supported by the sale of assets to private market investors at premium multiples relative to listed markets.

Examples of this include Ardian Infrastructure's purchase of a 25% stake in Italian toll road operator ASTM for €850 million at a 60% premium to the share price, First Reserve's purchase of 50% of the Blue Racer Midstream from Dominion Energy for US\$1.5 billion, at 14x-16x EV/EBITDA, ArcLight Capital Partners' US\$1.1 billion purchase of Enbridge Inc.'s natural gas gathering and processing infrastructure assets, as well as Canada Pension Plan Investment Board's C\$1.75 billion purchase of various renewable assets from Enbridge Inc.

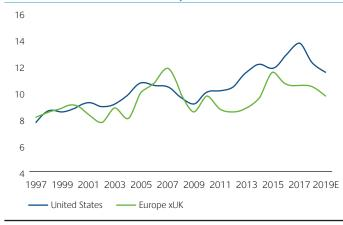
#### Private vs public market disconnect

Midstream has traded in the private markets at a median multiple of ~12x EV/EBITDA Multiples Paid On Recent Private Equity Deals



Source: Wells Fargo December 2018





Source: Bloomberg, First State Investments. Simple average of stocks in universe.

## Outlook

We anticipate slower global economic growth in 2019 as the powerhouse US economy comes down off 2018's tax cutdriven sugar high. Reduced monetary stimulus in Europe and Japan, global trade uncertainities and continued high levels of geopolitical risk are likely to keep business investment restrained globally. This all bodes for a less positive economic growth environment in 2019. We expect bond yields to head higher in Europe and Japan as central bank stimulus is reduced, while we think the outlook for US bond yields appears more balanced.

Geopolitics are likely to remain lively and will continue to create material uncertainly in 2019, through the likes of Trump, trade

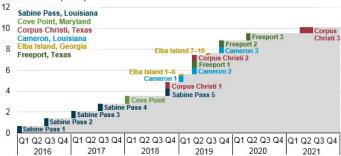
#### No holding back the wind

tariffs, cyberwarfare, Brexit, AMLO and Five Star. This political uncertainly has not reduced private sector infrastructure investment to date. However in some countries it has created challenges around regulation, or the rights of concession holders, both unhelpful for private sector investment.

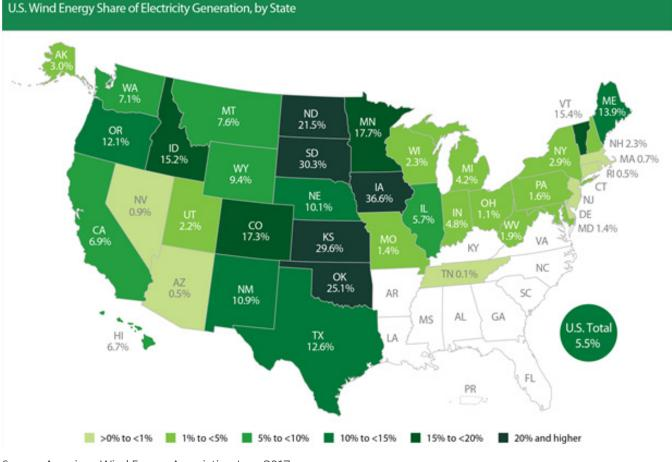
We expect public policy support for investment in infrastructure to remain strong globally, especially where it relates to replacing aged assets, reducing urban congestion, building out renewables for the decarbonisation of electricity, and the globalisation of natural gas markets.

#### U.S. Liquefied natural gas export capacity 2016 - 2021

billion cubic feet per day



Source: U.S. Energy Information Administration December 2018 As government debt levels continue to grow and fiscal surpluses appear politically harder to achieve (despite 8 years of economic expansion) we see no reason why private sector funding of new infrastructure investment will not grow again in 2019. We expect a robust pipeline of capital investment opportunities for the vast majority of global listed infrastructure companies in 2019.



Source: American Wind Energy Association June 2017.

We believe the global listed infrastructure asset class should continue to expand in 2019 through:

- 1. Equity issuance from existing firms to fund new investment opportunities
- 2. Corporate restructurings which will see infrastructure assets separated from integrated business models (mobile towers from telecom firms, oil and gas pipelines from integrated oil firms, concessions from construction companies, ports from shipping companies)
- 3. Increased PPP opportunities in the massive US market; and
- 4. Privatisation of infrastructure assets in South America (airports, toll roads, passenger rail and ports), China (passenger rail, toll roads and ports) and Europe (airports, toll roads and maybe a few more utilities).

#### Iberdrola's electric vehicle chargers (Madrid)



Source: First State Investments March 2018.

A few listed infrastructure specific topics we are keeping a close eye on in 2019 are:

- 1. Replacement of high cost coal and nuclear power plants with lower cost renewable energy driving large scale new investment opportunities for utilities globally;
- 2. Solar becoming the lowest cost producer of electricity in many (sunny) parts of the world;
- 3. Figuring out whether the slowdown in retail spending at European airports is cyclical or structural;
- 4. The implementation of Precision Scheduled Railroading (PSR) by US freight railways Union Pacific and Norfolk Southern which improves customer service, reduces costs, improves asset returns and can drive large scale economic value-add;
- 5. The awarding of more PPP projects in the US including toll roads in Maryland, and an attempt to privatise St Louis airport;
- 6. The ability of energy infrastructure firms to deliver US\$40 billion of investment into LNG export terminals on time and on budget.

Global listed infrastructure is well positioned to navigate a likely slower growth world in 2019 due to its essential service nature having the ability to price at or above inflation without destroying demand. While we expect to see lower earnings growth from GDP sensitive infrastructure assets like freight railways, airports, sea ports, heavy vehicles on toll roads and waste; this will be offset by a strong pipeline of capital expenditure driven earnings from utilities and energy pipelines as well as robust price rises from mobile towers, freight railways and, to a lesser extent, toll roads.

## Portfolio themes

The first half of 2018 saw a sectoral shift away from defensive assets - including global listed infrastructure – and towards higher growth areas of the market. As a result, our investment universe today contains a number of high quality businesses with strong competitive advantages, that are trading at reasonable valuations. Examples include Transurban, NextEra Energy, Crown Castle, SBA Communications, Vinci and Eversource Energy.

### Transurban's West Gate Tunnel Project (Melbourne)



Source: First State Investments April 2018.

In several cases, stock-specific events have caused short term investor sentiment to overshadow positive longer term company fundamentals. Undervalued businesses with improving quality outlooks and the potential to reward patient investors include Kinder Morgan, Williams, Dominion Energy, CCR, Atlantia, and East Japan Railway.

We are also attracted to companies taking pro-active steps to streamline operational efficiency and improve business profitability. Self-help stories within the portfolio include Union Pacific, Norfolk Southern, Hydro One, Ferrovial, Aurizon and COSCO Shipping Ports.

A number of portfolio holdings have opportunities to sell or are already engaged in the sale of non-core assets at premium prices. As businesses simplify and improve, valuation multiples are likely to expand. TransCanada, Emera and Ferrovial are positioned to benefit from corporate restructuring strategies.

We believe it is important for companies to be in a stable financial position at this late stage of the economic cycle. Examples of portfolio holdings whose robust balance sheets are currently underappreciated by the market include Portland General Electric, UGI Corp, Aurizon, Pinfra, Tokyo Gas, Osaka Gas, and AENA. We believe this prudent approach will be rewarded if the broader economic backdrop deteriorates. The final portfolio theme relates to companies with the ability to grow earnings at a faster rate than the market currently expects. Companies that we believe have underappreciated growth optionality include Transurban, CCR, Pinfra, UGI Corp, Dominion Energy, American Electric Power, Evergy and Eversource Energy.

### Conclusion

Global listed infrastructure provides investors with exposure to essential service assets with strong pricing power, high barriers to entry, structural growth and predictable cash flows. These characteristics may become more attractive to investors in 2019 as global economic growth slows and risks become more evident.

The First State Global Listed Infrastructure strategy remains focused on bottom-up stock picking, seeking mispriced, good quality companies trading at attractive relative valuations.

#### Ferromex's rail operations (Mexico City)



Source: First State Investments December 2018.

#### Important Information

The information contained within this document is generic in nature and does not contain or constitute investment or investment product advice. The information has been obtained from sources that First State Investments ("FSI") believes to be reliable and accurate at the time of issue but no representation or warranty, expressed or implied, is made as to the fairness, accuracy, completeness or correctness of the information. Neither FSI, nor any of its associates, nor any director, officer or employee accepts any liability whatsoever for any loss arising directly or indirectly from any use of this document.

This document has been prepared for general information purpose. It does not purport to be comprehensive or to render special advice. The views expressed herein are the views of the writer at the time of issue and may change over time. This is not an offer document, and does not constitute an investment recommendation. No person should rely on the content and/or act on the basis of any matter contained in this document without obtaining specific professional advice. The information in this document may not be reproduced in whole or in part or circulated without the prior consent of First State Investments. This document shall only be used and/or received in accordance with the applicable laws in the relevant jurisdiction.

Reference to specific securities (if any) is included for the purpose of illustration only and should not be construed as a recommendation to buy or sell the same. All securities mentioned herein may or may not form part of the holdings of First State Investments' portfolios at a certain point in time, and the holdings may change over time.

In Hong Kong, this document is issued by First State Investments (Hong Kong) Limited and has not been reviewed by the Securities & Futures Commission in Hong Kong. In Singapore, this document is issued by First State Investments (Singapore) whose company registration number is 196900420D. This advertisement or publication has not been reviewed by the Monetary Authority of Singapore. First State Investments is a business name of First State Investments (Hong Kong) Limited. First State Investments (registration number 53236800B) is a business division of First State Investments (Singapore).

Commonwealth Bank of Australia (the "Bank") and its subsidiaries are not responsible for any statement or information contained in this document. Neither the Bank nor any of its subsidiaries guarantee the performance of any investment or entity referred to in this document or the repayment of capital. Any investments referred to are not deposits or other liabilities of the Bank or its subsidiaries, and are subject to investment risk, including loss of income and capital invested.